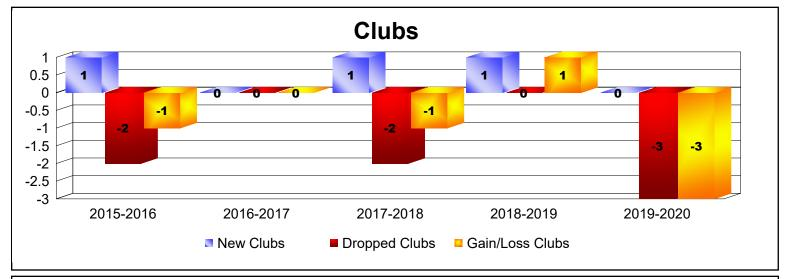
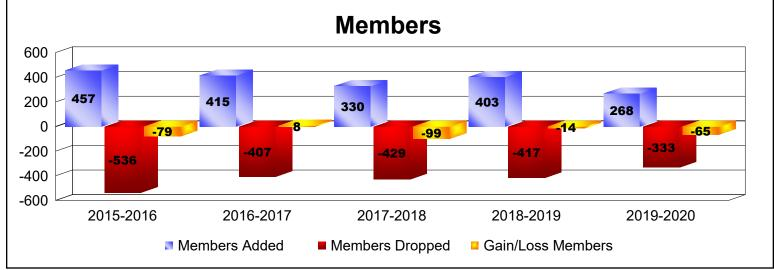
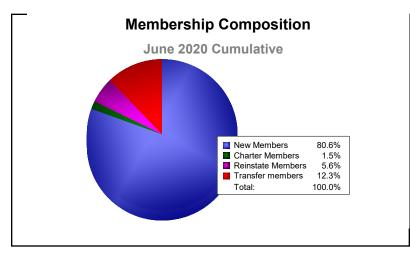
District 2 S3

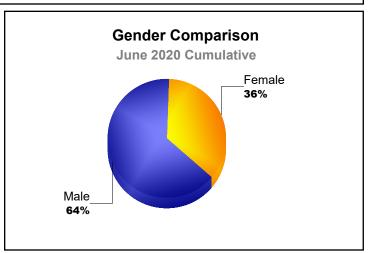
As of June 2020 Cumulative

Year	New Clubs	Dropped Clubs	Gain/ Loss Clubs	New Members	Charter Members	Reinstate Members	Transfer Members	Total Member Added	Total Members Dropped	Gain/ Loss Members
2015-2016	1	-2	-1	386	27	16	28	457	-536	-79
2016-2017	0	0	0	385	3	13	14	415	-407	8
2017-2018	1	-2	-1	260	21	28	21	330	-429	-99
2018-2019	1	0	1	343	26	17	17	403	-417	-14
2019-2020	0	-3	-3	216	4	15	33	268	-333	-65
Average	1	-1	-1	318	16	18	23	375	-424	-50









MBR0065 Page 1 of 1 7/7/2020 3:39:11AM